Public Space Protection Order Consultation July 2023

Intelligence & Performance Team – Violence Reduction Network

Main Findings

- There were a total of 551 respondents to the survey.
- 78% strongly agreed with the need for a PSPO in Thornton Heath and its surrounding area. Only 11% strongly disagreed.
- 76% of respondents had experienced people harassing or intimidating residents, businesses or members of the public. 20% had not experienced this.
- 80% of respondents had experienced people using threatening or intimidating behavior including verbal abuse. 17% had not.
- 90% of respondents had experienced people street drinking. Only 10% had not.
- 83% of respondents had experienced people acting in an antisocial manner that causes harassment, alarm or distress. 15% had not.
- 78% of respondents had experienced two or more people acting in a manner likely to cause harassment, alarm or distress. 18% had not.
- 75% of respondents had experienced people urinating in a public place. 24% had not.
- 63% strongly agreed with the proposed area for the PSPO. 14% strongly disagreed.
- In summary, a strong majority of respondents agreed there is an antisocial behavior problem in Thornton Heath and support implementing a PSPO. The most commonly experienced issues were public drinking, verbal abuse/harassment, and urinating in public.



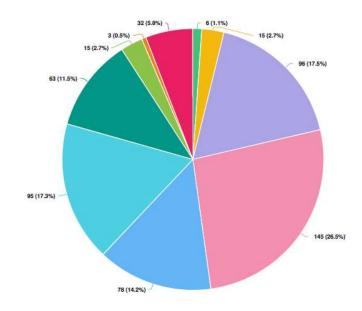
Demographics

Gender identity

300 (55.4%)

53 (9.8%)





Question options
Prefer not to say OMale Female

189 (34.9%)

 Ouestion options

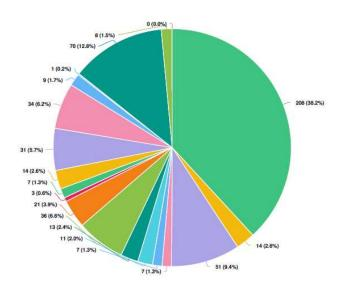
 Prefer not to say
 85+
 75 - 84
 65 - 74
 55 - 64
 45 - 54
 35 - 44
 25 - 34

 20 - 24
 16 - 19



Demographics Cont.

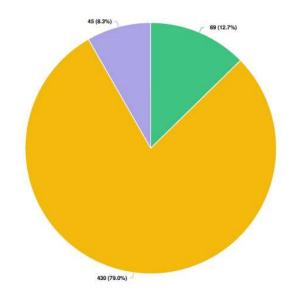
Ethnicity



Question options

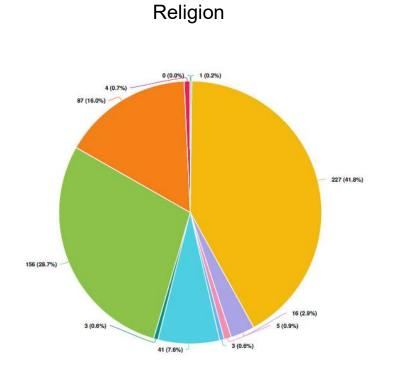
White Gypsy or Irish Traveller
Cther (please specify)
Prefer not to say
Arab
Any other Black background
Black Caribbean
Black African
Any other Aslan background
Chinese
Black Jrican
Any other Mixed / multiple ethnic background
White and Black African
White and Black African
White and Black Caribbean
Any other Mixed / multiple ethnic background
White and Black African
White and Black Caribbean
Any other White background
White and Black Caribbean
Any other White background
White and Black African
White Irish

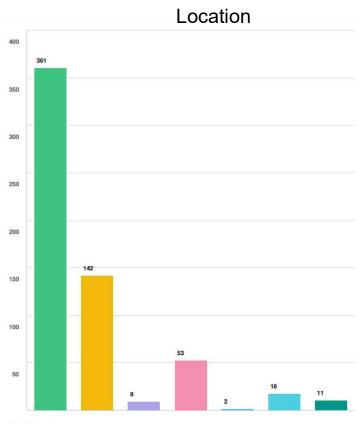
Disability



Question options
Prefer not to say ONO ON Yes

Demographics Cont.





Question options

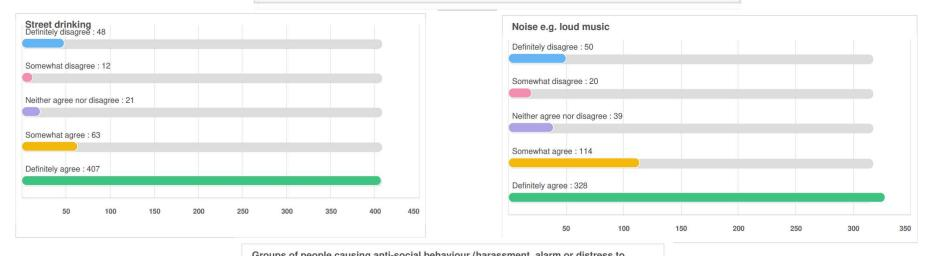
Other (please specify)
 Prefer not to say
 I study in Croydon
 Invert (please specify)
 Invert (p

Guestion options
 Other (please specify)
 Prefer not to say
 No religion
 Sikh
 Muslim
 Jewish

 0
 Jain
 0
 Hindu
 Othristian (including church of England/Catholio/Protestant and all other denominations)
 0
 Buddhiat

PSPO-specific questions

Q1 How strongly do you agree or disagree that Thornton Heath and its surrounding area (click here to see a map of the proposed...



50 100 1	50 200	250 300	350	400
Definitely agree : 398				
Somewhat agree : 69				
Veither agree nor disagree : 18				
Somewhat disagree : 20				
Definitely disagree : 46				
others)				



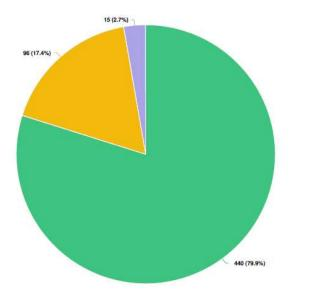
Q3 How often have you experienced this issue?

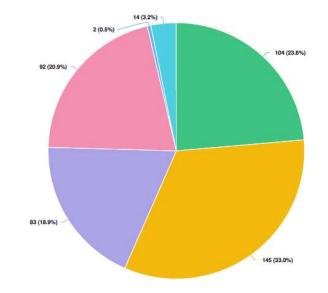
Q2 Have you experienced or witnessed people harassing or intimidating residents, 11 (2.6%) businesses or members of the public? 1 (0.2%) 75 (17.9%) 120 (28.7%) 21 (3.8%) 112 (20.3%) 64 (15.3%) 418 (75.9%) 147 (35.2%) **Question options** Prefer not to say No Yes Question options 😑 Prefer not to say 🛛 🔵 Never 👘 A few times a year 👘 Monthly 😑 Weekly 🐞 Daily



Q4 Have you experienced or witnessed people using threatening or intimidating behaviour including verbal abuse?

Q5 How often have you experienced this issue?





 Ouestion options

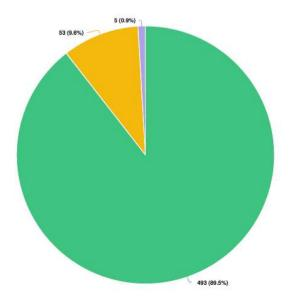
 Prefer not to say
 Never
 A few times a year
 Monthly
 Weekly
 Dally

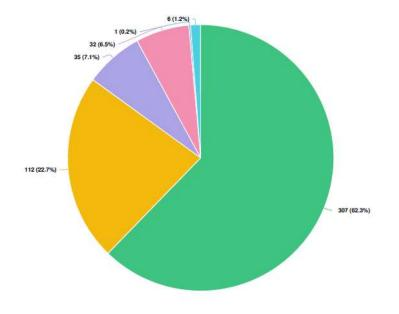


Question options
Prefer not to say ONO Yes

Q6 Have you experienced or witnessed people street drinking?

Q7 How often have you experienced this issue?



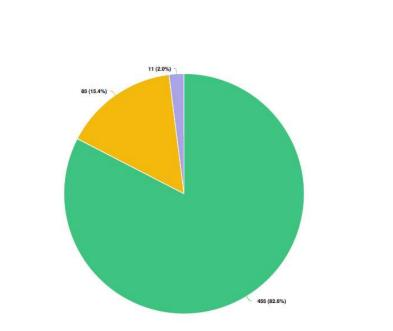


Question options

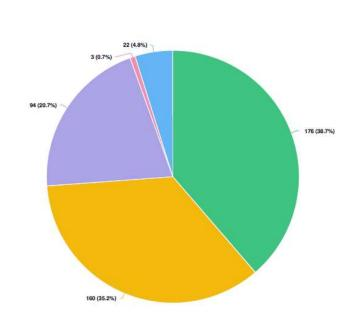
 Question options

 Prefer not to say
 Never
 A few times a year
 Monthly
 Daily





Q8 Have you experienced or witnessed people acting in an antisocial manner that causes



Question options
Prefer not to say Solution
Ves

harassment, alarm or distress?

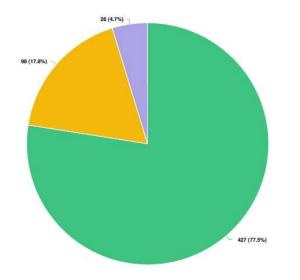
 Question options

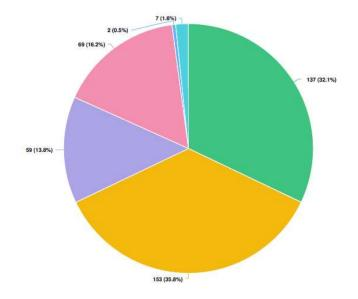
 Prefer not to say
 Never
 Monthly
 Weekly
 Daily

Q9 How often have you experienced this issue?

Q10 Have you experienced or witnessed two or more people acting in a manner you think likely to cause harassment, alarm or distress?

Q11 How often have you experienced this issue?





Question options
O Prefer not to say ONO Yes

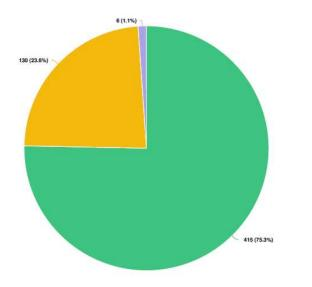
 Ouestion options

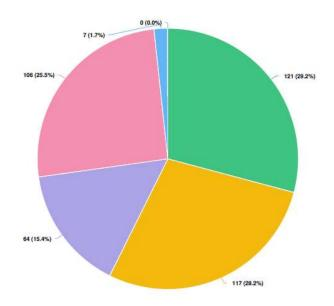
 Prefer not to say
 Never
 A few times a year
 Monthly
 Weekly
 Daily



Q13 How often have you experienced this issue?

Q12 Have you experienced or witnessed people urinating in a public place?





Question options
Over Prefer not to say Over No Over Yes

 Question options

 Image: Never Image:

Are there any other issues you have experienced in Thornton Heath that are not listed above?

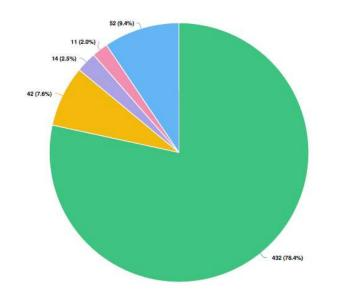


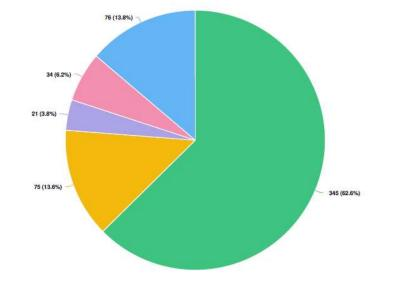
- 1. Drugs mentioned 84 times
- Drug dealing mentioned 36 times
- 3. Drug use mentioned 48 times
- Large groups mentioned 16 times
- 5. Loud music mentioned 9 times



Q15 How strongly do you agree or disagree with the need for a PSPO in Thornton Heath and Its surrounding area? (Click here to see a map of the proposed area.)

Q17 How strongly do you agree or disagree with the proposed area for the PSPO in Thornton Heath and its surrounding area? (Click here to see a map of the proposed area.)





Question options

Definitely disagree

Somewhat disagree

Neither agree nor disagree

Somewhat agree

Definitely agree

